

A fusion of style and function



Design to inspire

The dream kitchen needs to have the perfect ingredients. The right worktops can provide the finishing touch, or even be the focus for the overall design. Take a look at our range of stunning on-trend finishes, built on decades of product research and understanding. These worktops look sensational, plus you can be confident of an exceptional performance in the kitchen, utilising technically brilliant and durable construction. We control all aspects of production from sourcing sustainable materials to manufacturing in our own UK factory. That's the winning recipe; outstanding and inspirational decors combined with a solid structure at a reasonable price.

Cover: K368 PH Grey Atlantic Marble Left: K370 SM Noir Deluxe Right: K365 FP Coast Evoke Oak

CONTENTS

Introduction	3
Features	6
Stone	10
Concrete and Steel	18
Woodgrain	24
Summmary	30
Textures	31
Profiles	32
Maintenance	34
Environment	34



Inspiration for every taste

From the warm welcome of classic woodgrains As you would expect from Kronodesign, good to a cool, contemporary stone or metallic. these worktops provide an eye-catching feature to any kitchen concept. We have a fabulous range of designer decors, including the latest character Endgrain Oak woodgrain, beautiful marble effects and ultra chic concretes. Developed from our ongoing design journey, taking influences from around the globe, talking to designers and checking out the latest design exhibitions, you can be sure to find inspiration in our worktops that can lead to a whole new direction.

looks are just for starters, our high pressure laminate worktops set the benchmark for durable, high quality construction. Made in the UK from the latest technology high pressure laminate, they are robustly water, heat and abrasion resistant, and built to last with a sealed back edge, and either a laminate wraparound or a high quality bonded ABS front edge. All worktops also have a sealed under edge to prevent the penetration of moisture and steam.

Utilising our own high quality environmentally friendly Particleboard at the core, we are reassuringly green too.



Left: K366 FP Fossil Evoke Oak 4

Right: **K369** PH Cloud Nebula K217 GM White Andromeda **K370** SM Noir Deluxe K352 PH Iron Flow **K366** FP Fossil Evoke Oak



Beautiful. Practical. Antibacterial

All our worktops are inherently hygienic because of their built-in antibacterial properties. They have been tested in accordance with the internationally recognised ISO 22196:2011. This standard evaluates the antibacterial activity and measures the reduction in bacteria over a 24 hour period, as well as the the effectiveness of the antibacterial properties on the surface. The antibacterial protection on the surface of our worktops delays the growth of up to 99.9% of the most frequent bacteria, such as Streptococcus Faecalis & Escherichia Coli. This makes them especially suitable for use in the home as well as shops, restaurants,

This latest worktop collection also looks great with a level of quality that you can feel. Not just the beautiful textures but a reassuring solidity that appeals to all the senses. We manufacture the core product as well as the surface at our state-of-the-art UK production facility, so we can keep total control of the standard of construction. We maintain certification to the Furniture Industry Research Association (FIRA) Gold Worktop Technical specification FPG S008 and hold British Standard Certification BS EN438-1: 2005.

Durability, solidity, beauty and safety combine to set the benchmark for high quality construction that underpins the integrity of all our worktops, and gives a standard of finish you can depend on. Our postformed worktops are produced with a special HDF strip, which strengthens the front edge of the worktop. This technical innovation enhances the quality of the profile and increases the impact resistance of the board. A special silicone strip is placed underneath the profiled edge along the entire worktop length, forming a drip barrier and protecting it against water ingress.




6





Right: K217 GM White Andromeda



A bold new generation of decors

Too perfect is just a little bit bland and boring isn't it. What really catches the eye are the small details; the knots and splits in a piece of character oak, the unexpected faults in a swirling marble. The little marks that give a decor a connection to reality, a step away from the uniformity of mass production. So take a closer look at some of our bold new decors, the raw beauty of Coast Evoke Oak or the naturally chaotic patterns in Cloud Nebula. Or if a little bling is more your thing check out the beautifully reflective metallic flecks in the Andromedas. Whatever your preference the attraction is in the detail.

K368 PH Grey Atlantic Marble

Stone. Contemporary yet ageless

Have the luxurious look of stone without the hefty weight and costs. From the drama and glamour of granite to the beauty and expressive character of marble, there are a range of shades and tones to suit any scheme. Add a choice of realistic textures and you're in touch with a superb selection of the modern or the classic.

> Below left: K371 PH White Valley Granite

> Below: K368 PH Grey Atlantic Marble


Right: K372 GM Grey Andromeda







10



Left: K369 PH Cloud Nebula

Above right: K370 SM Noir Deluxe

Right: K368 PH Grey Atlantic Marble



14

Stone





K023 SU; SQ Venato



K095 SU Light Terrazzo Marble



K209 RS Crema Limestone

NEW Glitter Matt Texture








K103 SL Light Lunar Stone



K208 RS Calcareo



K093 SL Grey Emperador Marble

K371 PH White Valley Granite

K024 SU Beige Pietra Marble

K368 PH Grey Atlantic Marble

Stone







K026 SU Grey Pietra Marble



K203 PE Anthracite Granite



K025 SU Brown Pietra Marble



K372 GM Grey Andromeda



K102 SU Dark Terrazzo Marble



K213 RS Dark Tivoli



K104 SL Dark Lunar Stone




K094 SL Riven Slate





K370 SM Noir Deluxe



K211 PE Black Porphyry



K210 CR Black Flint




K218 GG;GM Black Andromeda

A new industrial revolution built on concrete and steel

The re-imagining of industrial city centres has led to a design trend all of its own. Now you can have the look without the hassle, and take the style statement of concrete or steel worktops to your kitchen. Unique shades and textures create tasteful yet practical versions of this modern classic to transform any space.

> Below Left: K200 RS Light Grey Concrete Below: K205 RS Black Concrete

Right: K349 PH Silk Flow









Left: K352 PH Iron Flow


Above right: K201 RS Dark Grey Concrete

Right: K200 RS Light Grey Concrete





Concrete & Steel





24

Bring the warmth of wood to your kitchen

Woodgrains are an ongoing favourite for a number of reasons; their character, warmth and colour bring a reassuringly practical dimension to the kitchen. Woodgrains can be more than traditional, intriguing endgrains and block woods give a new twist, as do the on-trend grey tones. It's wood, but with the wow factor.

Left: K366 FP Fossil Evoke Oak


Below: K105 FP Raw Endgrain Oak

Right: K365 FP Coast Evoke Oak









Left: K365 FP Coast Evoke Oak

Top right: K029 SU Linen Block Wood

Right: K366 FP Fossil Evoke Oak





28

NEW

Woodgrains







K013 SU Sand Artisan Beech



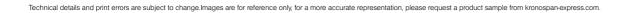
K003 FP Gold Craft Oak



K091 FP Light Porterhouse Oak



K206 PE Porterhouse Walnut





K092 FP Dark Porterhouse Oak



K002 FP Grey Craft Oak









K016 SU Carbon Marine Wood



K029 SU Linen Block Wood

K105 FP Raw Endgrain Oak

K030 SU Java Block Wood



Kronodesign® Worktop Collection

Specification

30

Summary

		-	Worktops		Breakfa		Upstands	
 On Stock Special C 		eeks)	_	ABS Square Edge	Postformed	ABS Square Edge	Postformed	
.,			Format (mm)	4100 x 600	4100 x 600	4100 x 900	4100 x 900	4100 x 100
			Thickness (mm)	38	38	38	38	20
Code	Texture	Decor	Profile Radius (mm)	1.5	3	1.5	3	-
0859	PE	Platinum			•		0	•
298	UE	Light Atelier			•		0	•
1299	UE	Dark Atelier			•		0	•
5527	FP	Stone Oak			•		0	•
3685	RS	Snow White			•		0	•
K002	FP	Grey Craft Oak			•		0	•
K003	FP	Gold Craft Oak			•		0	•
K013	SU	Sand Artisan Beech			•		0	•
K016	SU	Carbon Marine Wood	· · · · · ·		•		0	•
(023	SU	Venato			•		0	•
(023	SQ	Venato			•		0	•
(020	SU		······································		•		0	•
<024 <025	SU	Beige Pietra Marble Brown Pietra Marble			•		0	•
026	SU	Grey Pietra Marble			•		0	•
(027	SU	Formed Wood			•		0	•
K028	SU	Portland			•		0	•
(029	SU	Linen Block Wood			•		0	•
K030	SU	Java Block Wood			•		0	•
(091	FP	Light Porterhouse Oak			•		0	•
<092	FP	Dark Porterhouse Oak			•		0	•
<093	SL	Grey Emperador Marble		•		0		•
<094	SL	Riven Slate		•		0		•
<095	SU	Light Terrazzo Marble			•		0	•
<102	SU	Dark Terrazzo Marble			•		0	•
K103	SL	Light Lunar Stone		•		0		•
K104	SL	Dark Lunar Stone		•		0		•
K105	FP	Raw Endgrain Oak		•		0		•
K107	FP	Elegance Endgrain Oak		•		0		•
K200	RS	Light Grey Concrete	· · · · ·	•		0		•
K201	RS	Dark Grey Concrete	······································		•		0	•
K202	RS	Rusty Steel			•		0	•
(203	PE	Anthracite Granite			•		0	•
K205	RS	Black Concrete			•		0	•
(205	PE	Porterhouse Walnut			•		0	•
					•		0	•
K207	RS	Grey Galaxy			•			
(208	RS	Calcareo					0	•
(209	RS	Crema Limestone			•		0	•
(210	CR	Black Flint			•		0	•
(211	PE	Black Porphyry			•		0	•
(213	RS	Dark Tivoli			•		0	•
<217	GG	White Andromeda			•		0	•
(217	GM	White Andromeda	Trends 20/21	•		0		•
<218	GG	Black Andromeda			•		0	•
(218	GM	Black Andromeda	Trends 20/21	•		0		•
(349	PH	Silk Flow	Trends 20/21	•		0		•
352	PH	Iron Flow	Trends 20/21	•		0		•
365	FP	Coast Evoke Oak	Trends 20/21	•		0		•
366	FP	Fossil Evoke Oak	Trends 20/21	•		0		•
367	PH	Cream Navona	Trends 20/21		•		0	•
368	PH	Grey Atlantic Marble	Trends 20/21		•		0	•
(369	PH	Cloud Nebula	Trends 20/21		•		0	•
(370	SM	Noir Deluxe	Trends 20/21		•		0	•
					•		0	
<371	PH GM	White Valley Granite Grey Andromeda	Trends 20/21	•	•		0	•

Textures



Slate (SL) Deep slate texture that reflects the distinctive look and feel of weathered stone.





Perl (PE) A subtle, burnished surface detail.




Super Matt (SU) Texture combining matt effect with smooth, high-grade optics for a resplendent appearance.



Gloss (SQ) A gloss finish to enhance and compliment the effect of the decor.



Glitter Gloss (GG) High gloss surface, enhanced with a fine amount of shiny real aluminium bits and sparkling glitter finish suitable for stone decors.

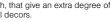







Rough Stone (RS) Soft riven slate type texture. Suitable for natural stone decors.








Used Effect (UE) A burnished surface finish, that give an extra degree of patina to stone and metal decors. Silk Matt (SM) Elegant semi-matt finish with a smooth silky touch.



A sophisticated texture that offers a delicate surface shimmer.

Glitter Matt (GM) This elegant matt texture, combining a soft, silky touch with the eye-catching and subtle sparkle of aluminum flecks.

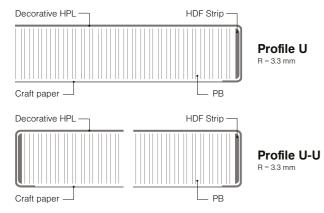



Palazzo Touch (PH) Inspired by vintage marble and soapstone textures, the dual gloss surface replicates natural cracks and indentations with a burnished, waxy touch.

Worktop profiles

Post-formed

Post-formed worktops are based on raw particleboard covered with a decorative HPL laminate and strengthened on the front with a special strip, making them ideal for counters in kitchens, offices and shops.



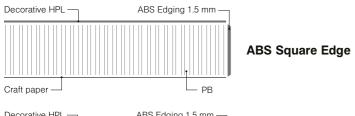


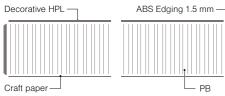




ABS Square Edge

This is the modern version of a worktop and features a straight edge and 1.5mm ABS edging that gives a sturdy, square look. The simple, cleaner lines make these worktops perfect for any contemporary or minimalist kitchen design.







Breakfast Bar

Top:: K095 SU Light Terrazzo Marble

Above: K105 FP Raw Endgrain Oak

Right: K370 SM Noir Deluxe



We take care

Care for your worktop

Kronodesign[®] worktops are easy to maintain, simply use a damp cloth and a mild detergent or non-abrasive cleaner to keep the surface clean and hygienic. Stubborn stains should be removed immediately (the use of abrasive cleaners should be avoided).

Whilst your worktop is resistant to high temperatures, you should always put hot objects on to heat resistant mats or trivets. Our gloss finish will enhance and compliment the effect of the decor, however it is advisory to take extra care with gloss finish worktops as they are more prone to marking. Try to avoid sliding objects across the surface of the laminate. To prevent damaging the surface, always use a chopping board for preparing food. Full details for care and maintenance can be found in the Care Guide included with every worktop or discuss with your retailer.

Care for your environment

We only supply FSC[®] certified wood products. All of our timber inputs are either traceable to a forest that is managed sustainably, or recycled waste wood diverted from landfill. We monitor our use of water and energy constantly to identify opportunities to reduce usage and have invested heavily in processes that generate energy from woodbased carbon neutral fuel, significantly reducing carbon emissions. Our products are also lifecycle stretching, acting as a carbon sink that at some point in the future can be further recycled or burnt for fuel.

Sample swatches

We are happy to supply a sample of any of the Kronodesign[®] decors, please visit: kronospan-express.com





The mark of responsible forestry

Above: K352 PH Iron Flow Right: K371 PH White Valley Granite





Head Office

Hill's Panel Products Ltd. Scottfield Road. Oldham, Lancashire, OL8 1LA Telephone: 0161 628 1147 Free Fax: 0800 146 209 Website: www.hpponline.co.uk E-Mail: info@hpponline.co.uk



Get the Kronodesign® App NEW FEATURES Create stunning layouts with the newest feature of our mobile app. Use your own images and mix and match them with our new decors.

