

Inspired by today Built for tomorrow







Contents

- 2 Contents
- 3 Introduction
- 4 Matching Top and Front
- 5 Repeat Free Design
- 6 Worktop Round Edges
- 7 Worktop Square Edges
- 8 Worktops Slim Line
- 9 Kitchen Splashback
- 10 Worktop Upstands
- 11 Worktop Edging
- 12 Practical, Durable & Beautiful
- 14 Stone
- 22 Concrete & Steel
- 28 Wood

- 36 Slim Line
- 38 Beautifully Designed
- 40 Summary
- 41 Textures
- 42 Caring for your Worktop
- 43 Sustainability

K553 SU **Galaxus**

Beauty

The choice of worktops plays a vital role in the creation of dream kitchens. It is why our selection of stunning finishes ranges from distinctly traditional to bang on trend, ensuring we offer you the best of classic and contemporary design. However, attraction is deeper than exquisite looks. That is why our worktops are designed and constructed using the latest technology and sustainable materials, providing the highest level of performance.

Beautiful designs, solid construction, at a resonable price.

K200 RS Light Grey Concrete

Performance

Matching Top and Front

Design available on both MF Boards and Worktops.





K535 RW Gold Baroque Oak



K538 PN Dovetail Arosa



Repeat Free Design

No repetition of the design across the full length of the Worktops.





K552 SKU White Iceberg Marble

Key:

MF Boards

Edgebanding

Worktops Slim Line





Worktops Round Edge

Worktops Square Edge

D

6

Worktop Round Edges

We offer a wide variety of worktop designs that have been carefully matched with the most appropriate profile to enhance the look of your kitchen, work or commercial area.

Our Round Edge Worktops: available in 34 decors, are based on raw particleboard covered with a decorative HPL laminate making them ideal for counters in kitchens, offices and shops. They also feature a special High Density Fiberboard strip which strengthens the front edge of the worktop.

This technical innovation enhances the quality of the profile and increases the impact resistance of the board. There is a special silicone strip underneath the profiled edge along the entire worktop length, forming a drip barrier and keeping out water.

Available in 4100 x 600 worktops and 4100 x 900 breakfast bars.



Application

Kitchen

Tops





Easy to clean





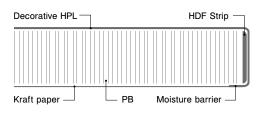


Antibacterial surface

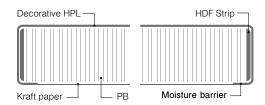




Supplied with a slightly rounded 3.3mm radius U-shaped profile, and also available with a double-sided U-shape profile, for breakfast bars and centrepiece kitchen islands.







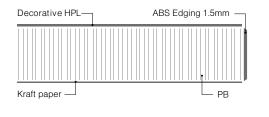
Profile U-U R=3.3mm

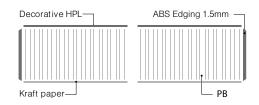


Worktop Square Edges

This modern looking worktop features a straight edge and an edgebanding that gives a sturdy, square look. The simple, clean lines make these worktops perfect for any contemporary or minimalist kitchen design and are available in 26 of our decors.

Available in 4100 x 600 worktops and 4100 x 900 breakfast bars





ABS Square Edge

ABS Square Edge Breakfast Bar





Kitchen

Tops

Features









to clean



Heat resistant





K023 SU Venato



Worktops Slim Line

Slim Line is an exclusive collection of 12mm compact boards with a matching core, ideal for upmarket furniture and interior projects. Appropriate for horizontal and vertical use, it introduces specially selected designs that bring style to any application, available in 8 Slim Line decors.

The Slim Line products have improved resistance to abrasion and moisture, function well and look good. They do not need additional edging of surface finish processing, which make them perfect for bespoke kitchen, bathroom, office or work spaces.

Available in 4100 x 1300 x 12 and 4100 x 650 x 12



Application



Interior Tops

Kitchen

Tops

Water Resistant

Features





Stain

resistant





Antibacterial surface



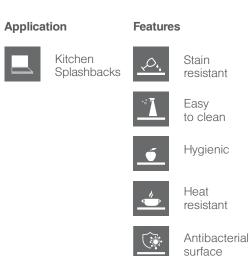
Impact Resistant

Kitchen Splashback

Coordinated Splashbacks provide the finishing touch to worktops in kitchens, offices or work areas. Connecting the worktop with the upper cupboard line in the kitchen, they protect the walls behind the work surface and add an extra decorative touch. Splashbacks are made for vertical use, from decorative HPL pressed onto particleboard, and with a perfect match for every worktop in the Kronodesign[®] range.

Available in 4100 x 640 x 10mm





K023 SU Venato



Worktop Upstands

When changing any aspect of your kitchen, accessories are important to consider as they have a huge impact over the finished look. Our upstand range creates a perfect finish between the worktop and the wall.

They are designed to match the worktop to create a neat and seamless finish and are a great alternative to tiling.





Features













K200 RS **Light Grey Concrete**

Worktop Edging

Worktop edging is used for finishing ABS and round edge worktops. It has both decorative and protective properties and is perfectly matched for colour and texture with Kronospan's products.





Above: Worktops HPL Edging:

Used for finishing the profiles of Post-Formed worktops, the HPL Edging is decorative and protective at the same time and perfectly matched for colour and texture with Kronospan's products.

Size: 1200 x 38 x 0.60mm

Left:

Worktops ABS Edging:

A thermoplastic product used for finishing the ABS Square Edge worktops. It has both decorative and protective properties and is perfectly matched for colour and texture with Kronospan's products.

Size: 1300 x 43 x 1.5mm

Download the Kronodesign® Mobile App


Create stunning layouts with the newest features of our mobile app. Use your own images and mix and match them with our new decors.

Your designs, your way.










Practical, Durable and Beautiful

Warm and welcoming, cool and contemporary, modern and minimal: the choice of worktops plays an important role in inspiring the style of a kitchen.

Taking influences from around the globe, talking to designers and staying on – if not ahead of – trends in interior design, our Kronodesign[®] team ensures the quality of our designs matches the quality of our manufacturing, creating worktops that exceed your expectations.

1. K551 SU Calacatta Olympus

- 3. K553 SU Galaxus
- 3. K552 SU White Iceberg Marble
- 4. K353 RT Charcoal Flow
- 5. K544 RW Hazel Silverjack Oak





Stone A Timeless Finish

It is the look, the feel, and the solidity of stone that has made it a timeless finish – we can offer all those qualities without the substantial weight or considerable costs.

Our range of shades, tones and textures suits any kitchen scheme, capturing the timeless beauty of stone.

K538 PN Dovetail Arosa



K550 SL Dove Venera







K551 SU Calcatta Olympus








K368 PH Grey Atlantic Marble



Stone



K209 RS Crema Limestone

K367 PH Cream Navona



K212 PA Beige Royal Marble



K369 PH Cloud Nebula

۵D





K367 PH Cream Navona

Key:









K093 SL Grey Emperador Marble

K204 PE Classic Granite





K214 RS Light Tivoli

٥D

Stone



K203 PE Anthracite Granite

K368 PH Grey Atlantic Marble ٥D

۵D

K540 PN Grey Albus



K549 SL Sand Venera







K550 SL Dove Venera


K551 SU Calacatta Olympus





K368 PH Grey Atlantic Marble





K552 SU White Iceberg Marble



Galaxus



K210 PE Black Flint


K218 GG; GM ۵D Black Andromeda d d =

Concrete & Steel Industrial Chic

The concrete and steel that is omnipresent in modern city centres is the inspiration for our range of concrete and steel design worktops. It is your chance to have the coveted industrial aesthetic without the cleaning and maintenance.

Make a statement in your kitchen with the choice of unique shades and textures that create impactful but practical versions of this much wanted contemporary look while incorporating affordability, quality and performance.

K523 PE Platinium Disk



K353 RT Charcoal Flow









K352 RT Iron Flow



K351 RT Rusty Flow

Concrete & Steel



K200 RS Light Grey Concrete K352 RT Iron Flow



7045 RS **Satin**



K350 RT Concrete Flow







MF Boards



Worktops Slim Line



Edgebanding



Worktops Square Edge



K352 RT Iron Flow







K353 RT Charcoal Flow



K351 RT Rusty Flow



4299 UE **Dark Atelier** K201 RS Dark Grey Concrete

K205 RS **Black Concrete**

Wood Natural Beauty

Wood have remained an on-trend worktop because of their choice of colours, shades and textures that bring warmth and natural appeal to any style of decor.

Qualities that are enhanced using endgrains, block woods and on-trend grey tones – and all of which can be found in our wood-inspired range of worktops.

K535 RW Gold Baroque Oak



K544 RW Hazel Silverjack Oak







Kronodesign[®] Worktop Collection

K107 PW Elegance Endgrain Oak







K545 RW **Vintage Silverjack Oak**



K365 FP **Coast Evoke Oak**

Wood



K003 FP Gold Craft Oak





K091 FP Light Porterhouse Oak

K206 PE **Porterhouse Walnut**

٥D







MF Boards

D



Worktops Slim Line



Edgebanding



Worktops Square Edge





K029 SU Linen Block Wood



K105 FP Raw Endgrain Oak



٥D

K092 FP

Dark Porterhouse Oak





K105 FP Raw Endgrain Oak





K030 SU Java Block Wood

۵D


K016 SU Carbon Marine Wood ۰D





Wood

K536 RW Amber Baroque Oak











K535 RW Gold Baroque Oak






K545 RW **Vintage Silverjack Oak**



K537 RW Ristretto Baroque Oak



K537 RW **Ristretto Baroque Oak**



Slim Line Ultra Thin Look for an Extra Bold Impact

Clean lines, contemporary design and a fresh finish make our Slim Line collection the perfect complement for any style of kitchen.

Eight decors to choose from, these 12mm compact boards are heat and water resistant and are available with a matching core.

Slim Line worktops are as easy to maintain as they are pleasing to the eye.

Available in 4100 x 1300 - 12mm and 4100 x 650 - 12mm

More decors available in our Slim Line Plus Collection:

Slim Line Plus Brochure: Slim Line Fitting Video:







K023 SU Venato (white core)



K551 SU Calacatta Olympus (white core)



K368 PH Grey Atlantic Marble (grey core)



0190 SL Black (black core)



0190 AF Black (black core)









K367 PH Cream Navona (grey core)





Why Choose Kronodesign®?

Our worktop collection is the culmination of design-led research and development; offering exclusive decors, including matching tops and fronts and no repeat designs. From the industry leading sustainable manufacturer, you can choose your worktop in complete confidence knowing that it will be the highlight of your kitchen.

All our worktops are inherently hygienic thanks to their built-in antibacterial qualities and are tested in accordance with ISO 22196:2011, the internationally recognised standard that evaluates antibacterial activity and the antibacterial properties of the surface.

Our worktops delay the growth of up to 99.9% of the most frequently found bacteria in kitchens, such as Streptococcus Faecalis and Escherichia Coli. The level of thought we put into the appearance and construction of our worktops is matched by the care we take to ensure each one is more than capable of coping with the preparation, cooking, durability and presentation demands of a kitchen. You can rest assured that Kronodesign[®] quality, safety and performance are built into every worktop.

This is evident in the way our post-formed worktops are produced with a special HDF strip, which strengthens the front edge of the worktop. This technical innovation enhances the quality of the profile and increases the impact resistance of the board.


A special silicone strip is placed underneath the profiled edge along the entire worktop length, forming a drip barrier and protecting against water ingress, adding to performance and durability.

Features





All of our worktops are tested and manufactured to Fira Gold Standard.





UK Express Stock Summary

Made to order available upon request.

			Worktops		Breakfast bar		Slim Line		Upstands	Splashbacks	Accessories			Matching Front
			ABS Square Edge	Post-formed	ABS Square Edge	Post-formed					ABS Edgings	HPL	Edgings	
		Format (mm)	4100 x 600	4100 x 600	4100 x 900	4100 x 900	4100 x 1300	4100 x 650	4100 x 100	4100 x 640	1300 x 43	4110 x 1310	1200 x 38	2800 x 2070
		Thickness (mm)	38	38	38	38	12	12	20	10	1.5	0.5/0.6/0.8	0.6	18
		Profile Radius (mm)	1.5	3	1.5	3	-	-	-	-	-	-	-	-
Code	Texture	Decor												
4298	UE	Light Atelier		•		•			•	•		•	•	•
4299	UE	Dark Atelier		•		•			•	•		•	•	•
5527 7045	FP RS	Stone Oak Satin		•		•			•	•		•	•	•
8685	RS	Snow White		•		•			•	•		•	•	
8685	SU	Snow White					•	•						
K002 K003	FP FP	Grey Craft Oak Gold Craft Oak		•		•			•	•		•	•	•
K013	SU	Sand Artisan Beech		•		•			•	•		•	•	•
K016	SU	Carbon Marine Wood		•		•			•	•		•	•	•
K023	SU	Venato		•		•	•	•	•	•		•	•	
K023 K028	SQ SU	Venato Portland		•		•	•	•	•	•		•	•	
K029	SU	Linen Block Wood		•		•			•	•		•	•	
K030	SU	Java Block Wood		•		•			•	•		•	•	
K091	FP FP	Light Porterhouse Oak		•		•			•	•		•	•	
K092 K093	SL	Dark Porterhouse Oak Grey Emperador Marble	•	•	•	•			•	•	•	•	•	
K095	SU	Light Terrazzo Marble		•		•			•	•		•	•	
K105	FP	Raw Endgrain Oak	•		•				•	•	•	•	•	•
K107 K200	FP	Elegance Endgrain Oak	•		•				•	•	•	•	•	•
K200	RS RS	Light Grey Concrete Dark Grey Concrete	•	•	•	•			•	•	•	•	•	
K203	PE	Anthracite Granite		•		•			•	•		•	•	
K204	PE	Classic Granite		•		•			•	•		•	•	
K205 K206	RS PE	Black Concrete Porterhouse Walnut		•		•			•	•		•	•	
K200	RS	Grey Galaxy		•		•			•	•		•	•	
K209	RS	Crema Limestone		•		•			•	•		•	•	
K210	PE	Black Flint		•		•			•	•		•	•	
K212 K213	PA RS	Beige Royal Marble Dark Tivoli		•		•			•	•		•	•	
K214	RS	Light Tivoli		•		•			•	•		•	•	
K215	BS	White Dunes		•		•			•	•		•	•	
K217 K217	GG GM	White Andromeda White Andromeda		•		•			•	•		•	•	
K217	GG	Black Andromeda	•	•	•	•			•	•	•	•	•	
K218	GM	Black Andromeda	•		•				•	•	•	•	•	
K349	RT	Silk Flow	•		•				•	•	•	•	•	•
K350 K351	RT RT	Concrete Flow Rusty Flow	•		•				•	•	•	•	•	•
K352	RT	Iron Flow	•		•				•	•	•	•	•	•
K353	RT	Charcoal Flow	•		•				•	•	•	•	•	•
K365	FP	Coast Evoke Oak	•		•			-	•	•	•	•	•	•
K367 K368	PH PH	Cream Navona Grey Atlantic Marble		•		•	•	•	•	•		•	•	
K369	PH	Cloud Nebula		•		•			•	•		•	•	
K523	PE	Platinium Disk	•		•				•	•	•	•	•	•
K535 K536	RW RW	Gold Baroque Oak Amber Baroque Oak	•		•				•	•	•	•	•	•
K530	RW	Ristretto Baroque Oak	•		•				•	•	•	•	•	•
K538	PN	Dovetail Arosa	•		•				•	•	•	•	•	•
K539	PN	Fossil Arosa	•		•				•	•	•	•	•	•
K540 K544	PN RW	Grey Albus Hazel Silverjack Oak	•		•				•	•	•	•	•	•
K545	RW	Vintage Silverjack Oak	•		•				•	•	•	•	•	•
K549	SL	Sand Venera	•		•				•	•	•	•	•	
K550 K551	SL SU	Dove Venera Calacatta Olympus	•		•		•	•	•	•	•	•	•	
K551	SU	White Iceberg Marble	•		•			•	•	•	•	•	•	
K553	SU	Galaxus	•		•				•	•	•	•	•	
0190	AF	Black					•	•						
0190	SL	Black					•	•						

Textures



Slate SL Deep slate texture that reflects the distinctive look and feel of weathered stone.



Fine Pore FP A understated delicate wood pore that refines the decor.



Rough Stone RS Soft riven slate type texture. Suitable for natural stone decors.



Pearl PE A subtle, burnished surface detail.



Used Effect UE A burnished surface finish, that gives an extra degree of patina to stone and metal decors.



Super Matt SU Texture combining matt effect with smooth, high-grade optics for a resplendent appearance.



Super Quality Gloss SQ A superior gloss surface developed for worktops to offer improved scratch resistance and durability.



Authentic Fine AF Velvety texture with a luxurious soft-touch tactile effect and an anti-fingerprint finish.




Glitter Gloss GG

High gloss surface, enhanced with a fine amount of shiny real aluminium bits and sparkling glitter finish suitable for stone decors.



Glitter Matt GM This elegant matt texture, combining a soft, silky touch with the eye-catching and subtle sparkle of aluminium flecks.



Palazzo Touch PH

Inspired by vintage marble and soapstone textures, the dual gloss surface replicates natural cracks and indentations with a burnished, waxy touch.



Rust RT

The stucco texture echoes the distressed appearance of concrete and metal. It has a worn character that is fully on-trend with the urban look.



Pluton PN

A versatile, non-directional texture with a matt effect. It is ideal for both vertical and horizontal surfaces and enhances the look and feel of textiles, stone, and marble decors.



Rift Wood RW Linear texture with matt and gloss areas, giving the most diverse wood designs a very authentic feel and high-value appearance.

Care for your health

The proven and certified antibacterial properties of our worktops mean more hygienic surfaces in the kitchen, helping create a safer and healthier environment. Worktops that are designed and made with your well-being in mind.

Care for your worktop

Kronodesign[®] worktops are easy to maintain: simply use a damp cloth and a mild detergent or non-abrasive cleaner to keep the surfaces clean and hygienic. Stubborn stains should be removed immediately (the use of abrasive cleaners should be avoided).

While your worktop is resistant to high temperatures, you should always put hot objects onto heat-resistant mats or trivets. Our gloss finish will enhance and complement the effect of the decor; however, it is advisable to take extra care with gloss finish worktops as they are more prone to marking. Try to avoid sliding objects across the surface of the laminate. To prevent damaging the surface, always use a chopping board when preparing food.

Full details for care and maintenance can be found in the Care Guide included with every worktop or discuss this with your retailer.


Sample swatches

We are happy to supply a sample of any of the Kronodesign[®] decors.


Please visit: kronospan.com

Caring for Your Worktop

K553 SU Galaxus







We are a member of the Economic Chamber of Forest Stewardship Council[®].



K537 RW Ristretto Baroque Oak

Sustainability

Ensuring renewable and sustainable resources.

To reinforce our position as a leader rather than a follower, we, along with our suppliers, are striving to achieve the lowest possible environmental impact in all areas of our businesses – we want to **Make Wood Work** by getting the highest possible yield from our input materials.

We apply the cascade use of wood by first prioritizing post-consumer recycled timber, then using sawmill residues and co-products to produce technically advanced, engineered products.

Only when timber is not suitable to be used as a raw material for our products is it used as a fuel for energy production on our site, offering a much more sustainable alternative to fossil fuels.

We constantly monitor our use of water and energy to identify opportunities to reduce consumption.

Investing in a more sustainable future.

To accelerate our progress toward Net Zero emissions targets, we are continuously investing in new, more efficient equipment and machinery.

We have planned a number of large scale CapEx projects over the coming years with significant sustainability benefits.

This includes infrastructure upgrades which will enable the further decarbonisation of our operations and the local economy to implement further low-carbon technologies.

Sustainable forestry to lower environmental impact.

The wood-based panels we make and supply are certified by the Forest Stewardship Council[®] (FSC[®] License code: FSC-C018728).

This gives the certified assurance that our products are made of recycled materials well-managed FSC[®]- certified forests, and other controlled sources.















Get the Kronodesign® App

Scan decor code or names with our Kronodesign® mobile app to find the available product. Kronospan Limited Chirk, Wrexham, LL14 5NT

Phone: 01691 773361 Email: sales@kronospan.co.uk Internet: kronospan.com