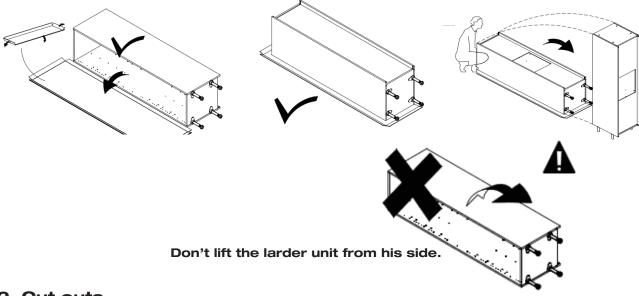


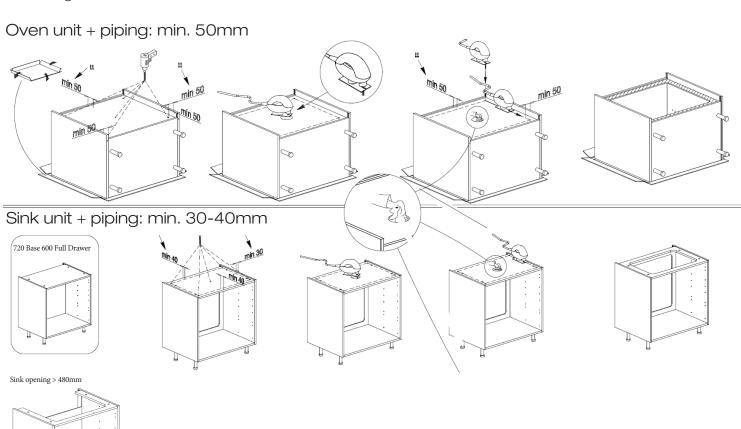
# 1. Handling of larder units

Units should be handled with extra care + setup similar to pictures.



### 2. Cut outs

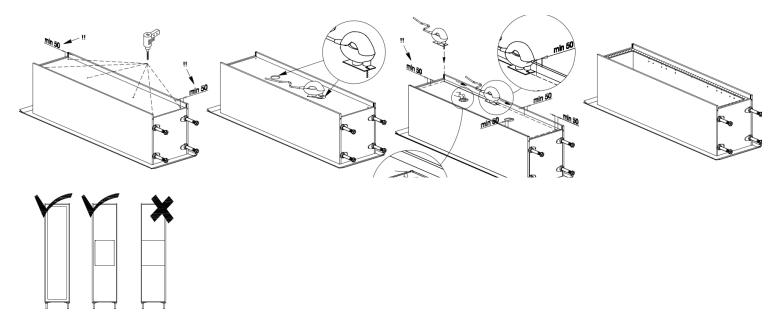
When cutting a recess, leave a frame around all 4 sides of the panel (see pictures below). After doing cut outs, all units should be handled with extra care.







Fridge unit + oven housing - tall larder: min. 50mm



## 3. Wall cabinet mounting

- Screw the mounting plates on the wall
- Hang the wall cabinets on the mounting plates
- Align the wall cabinet and put them level by adjusting the hanging brackets
- Screw the wall units together
- ! Don't screw as long as there's a gap between the cabinets !

